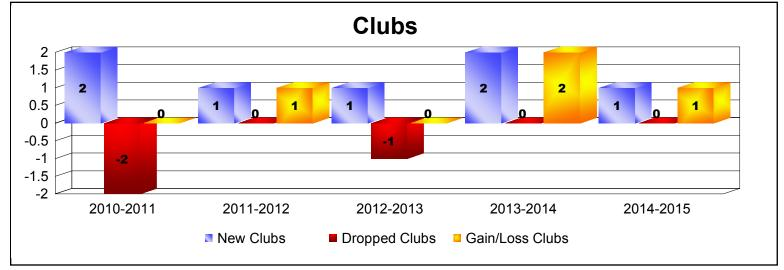
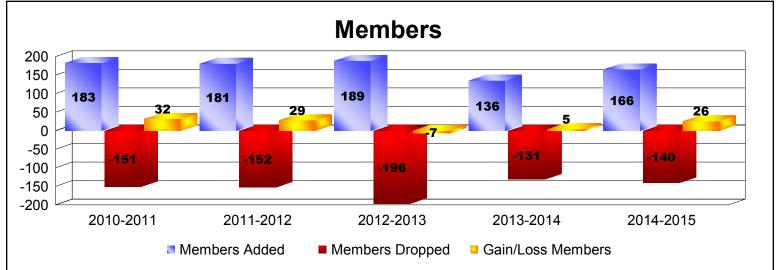
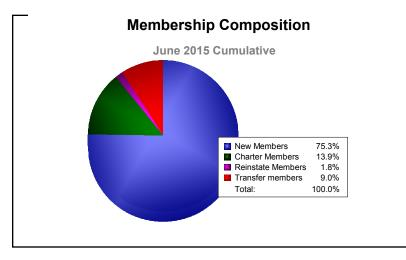
District 112 D

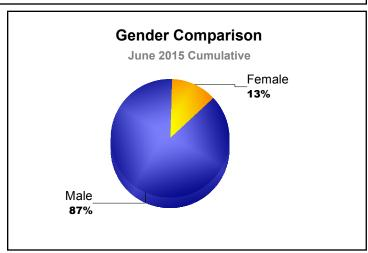
As of June 2015 Cumulative

| Year | New Clubs | Dropped Clubs | Gain/ Loss Clubs | New Members | Charter Members | Reinstate Members | Transfer Members | Total Member Added | Total Members Dropped | Gain/ Loss Members |
|-----------|--------------|------------------|------------------------|----------------|--------------------|----------------------|---------------------|--------------------------|-----------------------------|--------------------------|
| 2010-2011 | 2 | -2 | 0 | 109 | 46 | 6 | 22 | 183 | -151 | 32 |
| 2011-2012 | 1 | 0 | 1 | 137 | 32 | 3 | 9 | 181 | -152 | 29 |
| 2012-2013 | 1 | -1 | 0 | 154 | 20 | 4 | 11 | 189 | -196 | -7 |
| 2013-2014 | 2 | 0 | 2 | 85 | 48 | 2 | 1 | 136 | -131 | 5 |
| 2014-2015 | 1 | 0 | 1 | 125 | 23 | 3 | 15 | 166 | -140 | 26 |
| Average | 1 | -1 | 1 | 122 | 34 | 4 | 12 | 171 | -154 | 17 |









MBR0065 Page 1 of 1 7/23/2015 9:09:07AM